# University of California-Riverside CIRP Freshman Survey 2016 Results

First-time, Full-time Freshmen

University of California-Riverside N=2,350

Public Universities-medium selectivity N=12,771

#### **INCOMING FIRST-YEAR STUDENTS**

The CIRP Freshman Survey (TFS) collects important information on what your incoming students are like before they experience college. Key sections of the survey examine:

- College admissions decisions
- Financing college
- High school experiences and behaviors
- Knowledge, skills and abilities
- Expectations for college-major and career
- Expectations for college life



#### **Table of Contents**

#### <u>Demographics</u>

Sex & Race/Ethnicity

**Distance from Home** 

#### College Admissions Decisions

**College Applications** 

Accepted/Attending First Choice

Reasons for Attending College

Reasons for Attending This College

#### Financing College

**Funding Sources** 

**Financial Aid** 

**Ability to Finance Education** 

#### **High School Experiences**

**Academic Preparation** 

**Habits of Mind** 

**Pluralistic Orientation** 

**Academic Self-Concept** 

**Civic Engagement** 

**Health and Wellness** 

#### **College Preparation**

Summer Bridge Program

Science/Research Self-Efficacy

#### **Expectations for College:**

#### **Major and Career**

**Intended Major** 

Pre-Med or Pre-Law

**Intended Career** 

Time-to-Degree

**Degree Aspirations** 

#### **Expectations for College Life**

**Engagement** 

**Academic Behaviors** 

**Student Mobility** 



#### A Note about CIRP Constructs

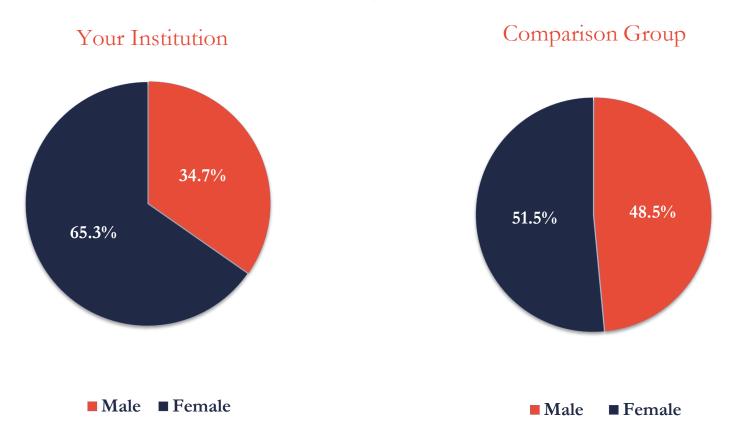
We use the CIRP Constructs throughout this PowerPoint to help summarize important information about your students from the TFS.

Constructs statistically aggregate the results from CIRP questions that tap into key aspects of the college experience. They focus on student traits and institutional practices contributing to students' academic and social development.



## **Demographics**

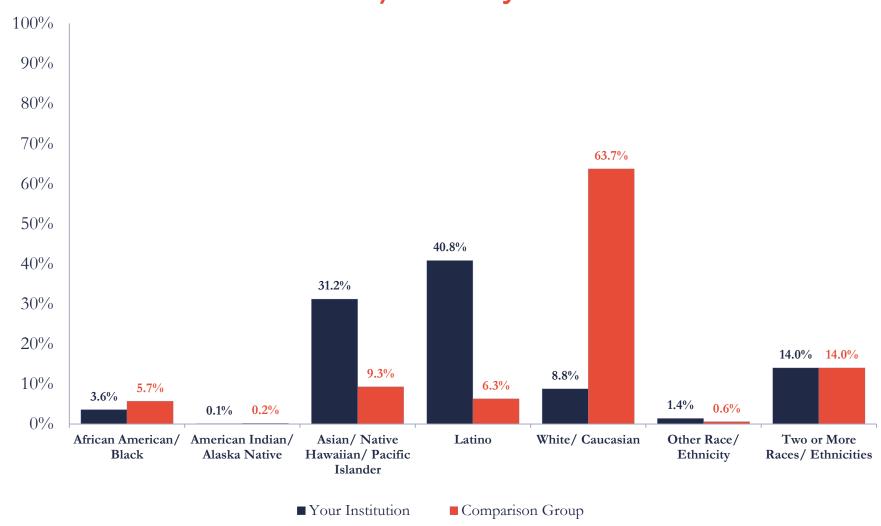
#### SEX





#### **Demographics**

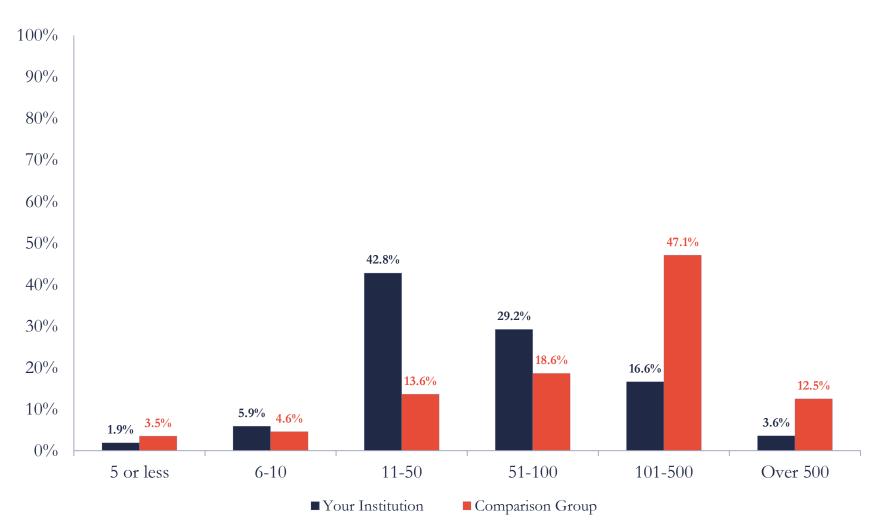
## Race/Ethnicity





#### **Demographics**

#### How many miles is this college from your permanent home?





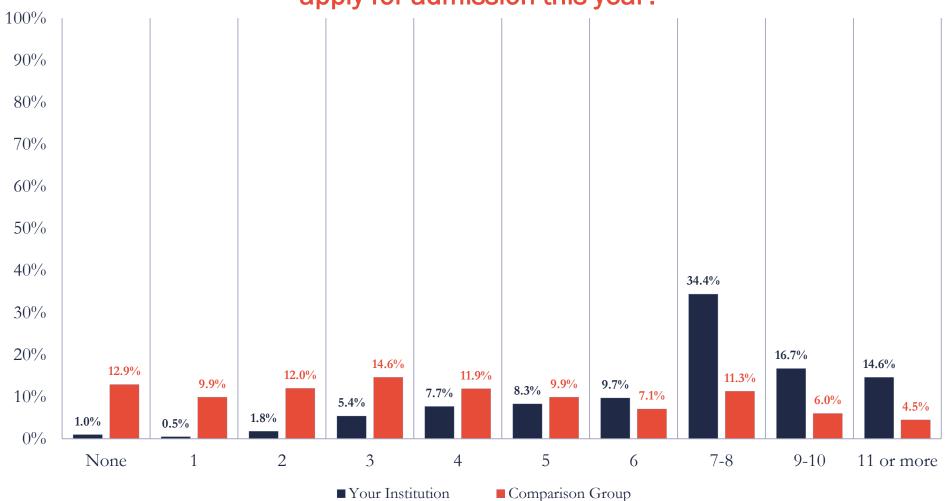
## College Admissions Decisions

Many factors impact incoming students' college choice, including the benefits they see in attending college and considerations about which specific college to attend.



#### College Admissions Decisions

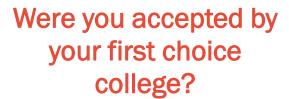
To how many colleges <u>other than this one</u> did you apply for admission this year?

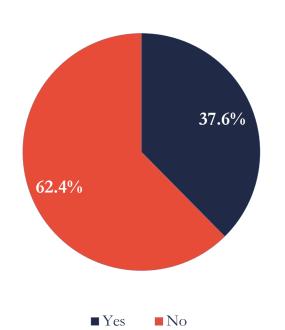


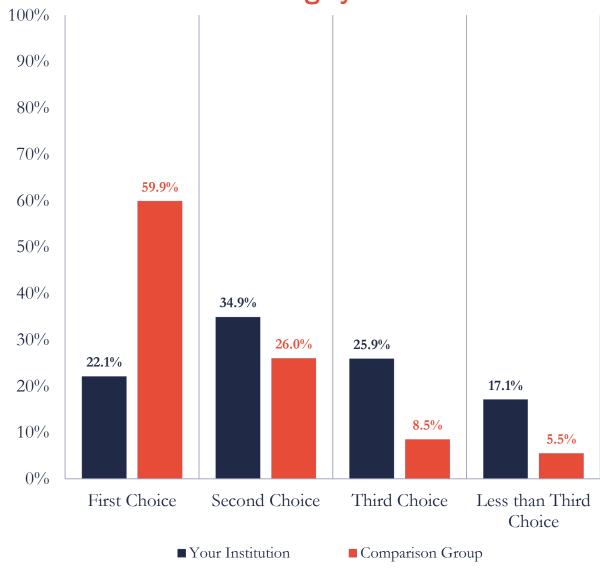


#### **College Acceptance**

Is this college your ...

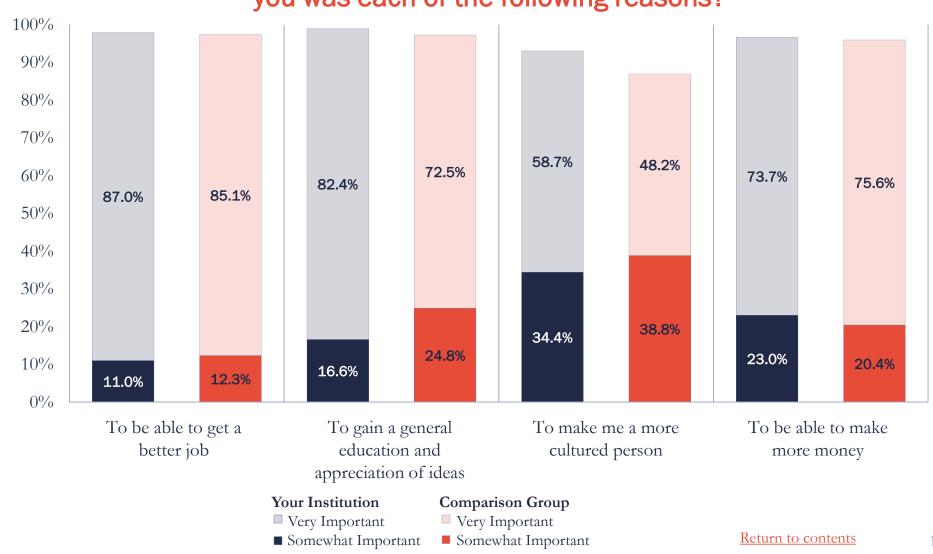






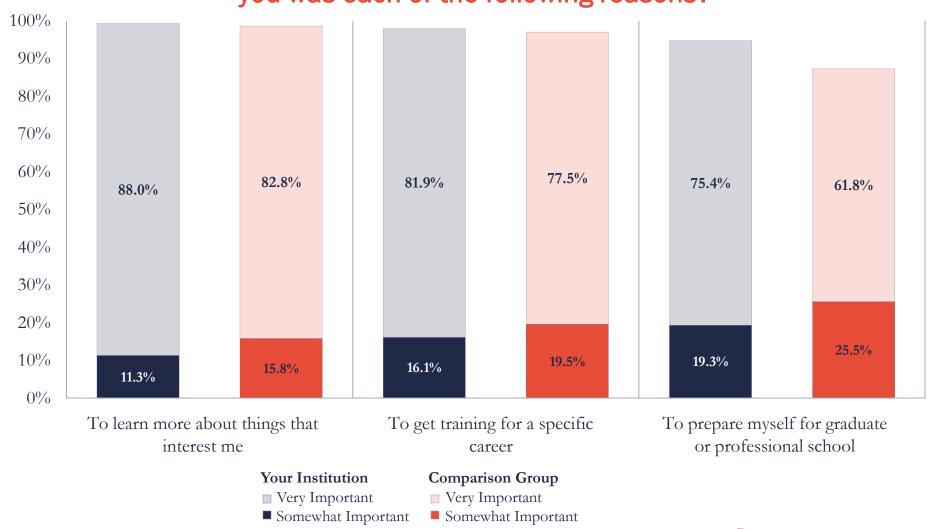


In deciding to go to college, how important to you was each of the following reasons?



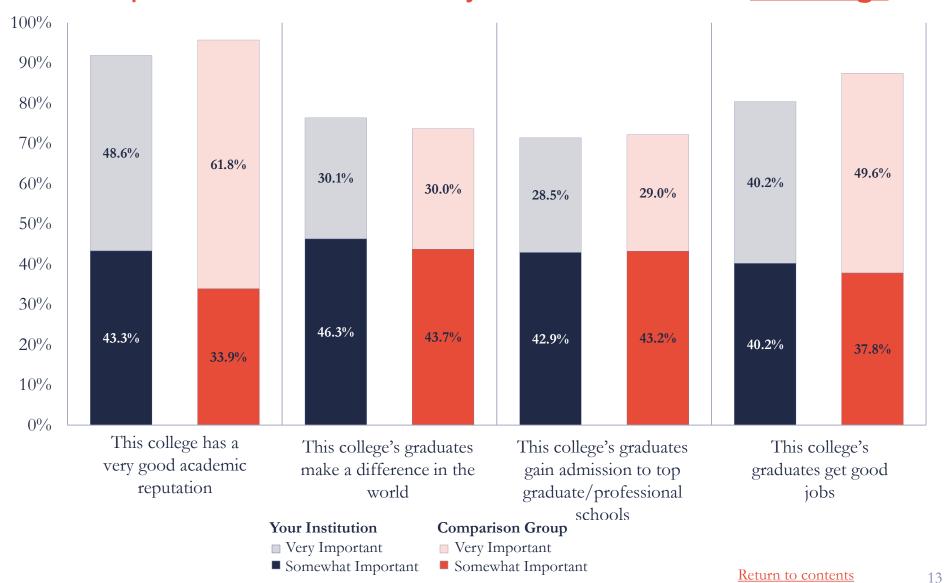


In deciding to <u>go to college</u>, how important to you was each of the following reasons?



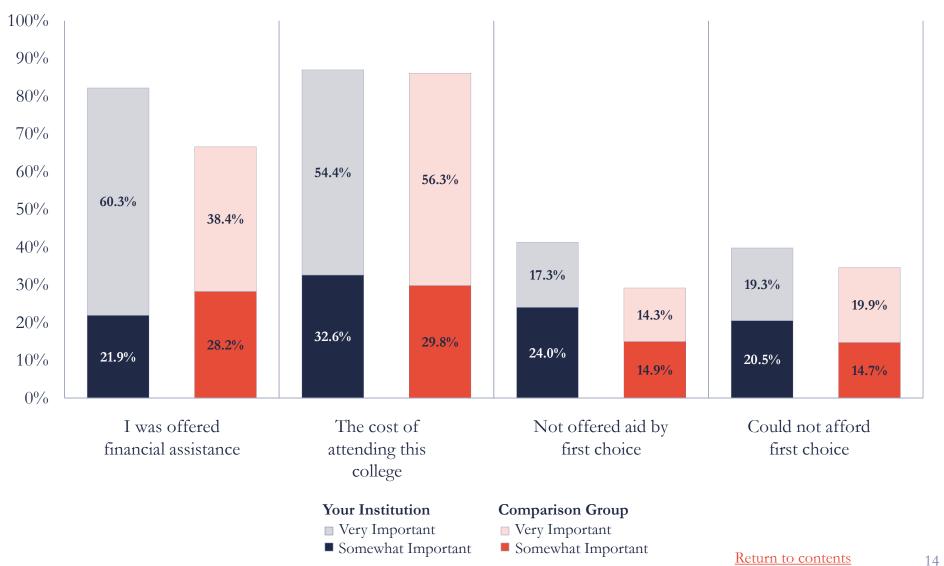


#### How important was each reason in your decision to attend this college?



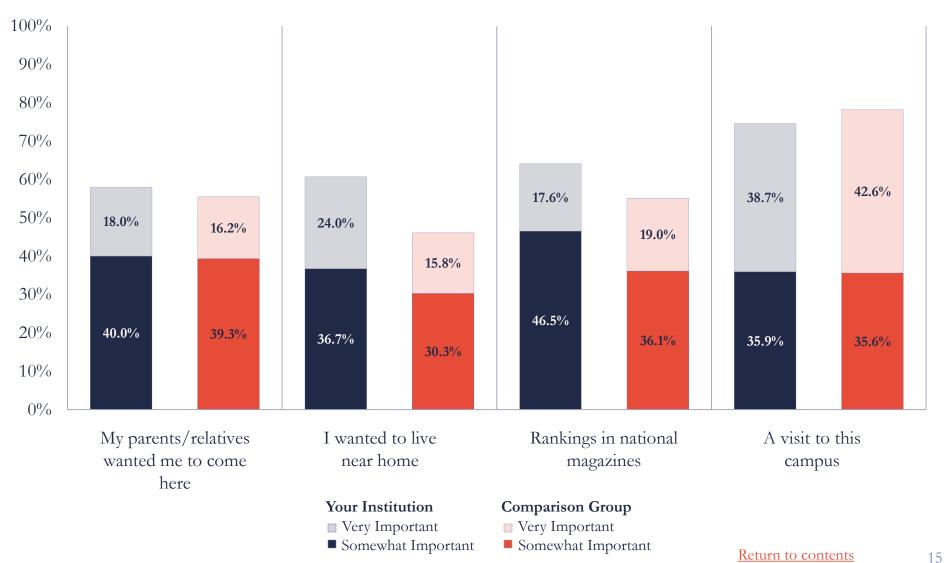


#### How important was each reason in your decision to attend this college?





#### How important was each reason in your decision to attend this college?

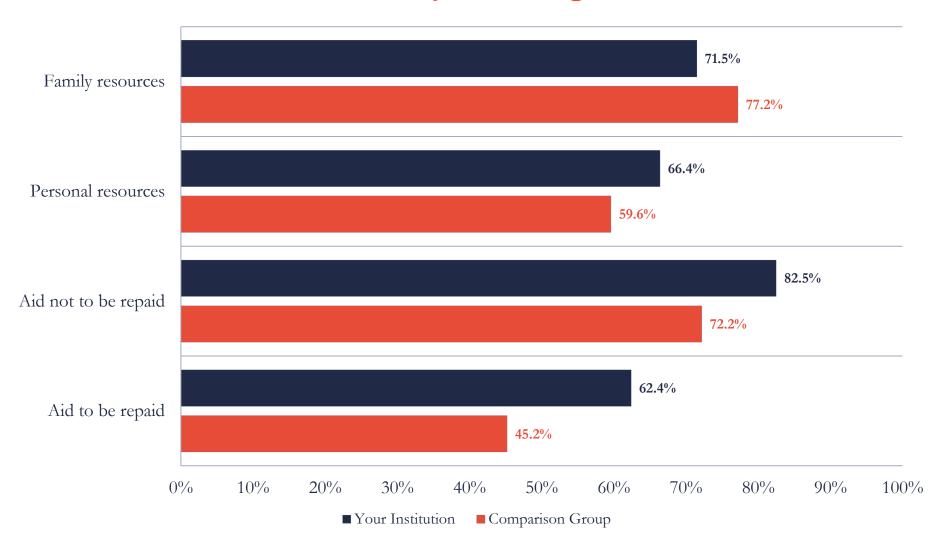




Economic factors play an important role in students' decisions about college.

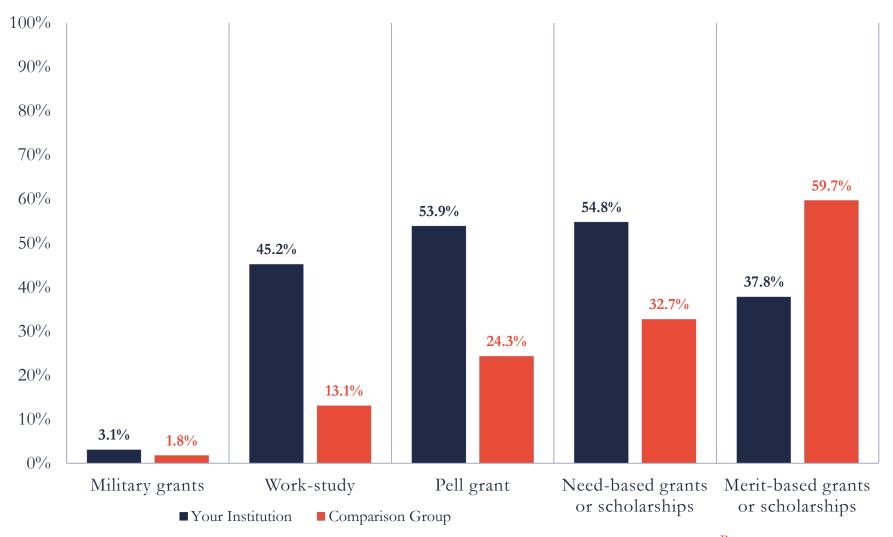


#### Students' first-year funding sources:



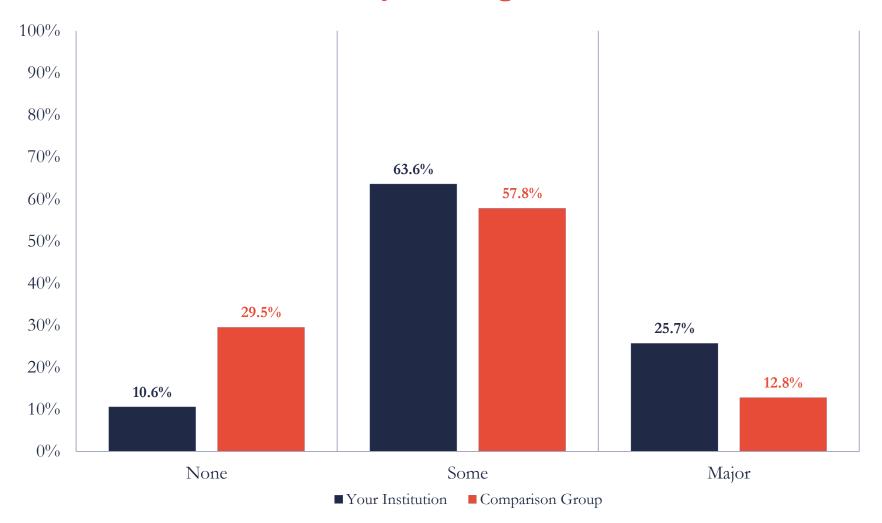


Did you receive any of the following forms of financial aid?





Do you have any concern about your ability to finance your college education?





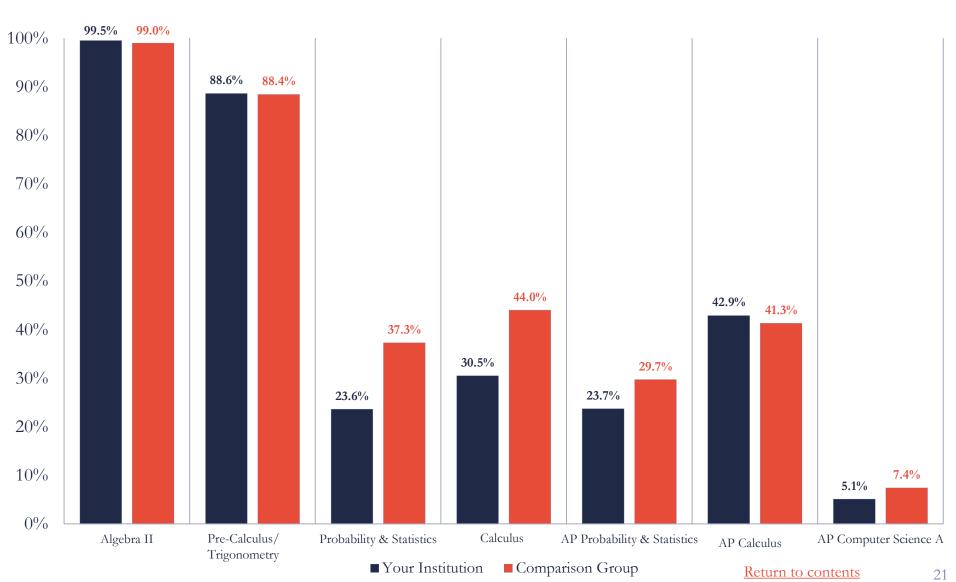
## **High School Experiences**

Understanding students' established behaviors in high school helps foster skills, knowledge, and abilities in the curriculum and co-curriculum.



#### High School Experiences

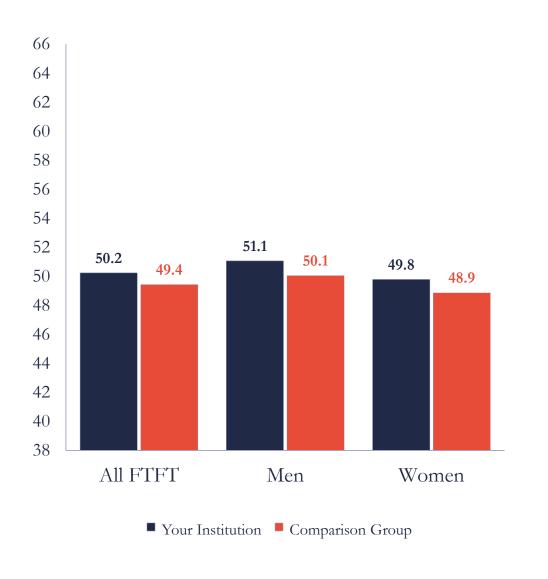
Please mark which of the following courses you have completed.





#### **Habits of Mind**

Habits of Mind is a unified measure of the behaviors and traits associated with academic success. These learning behaviors are seen as the foundation for lifelong learning.



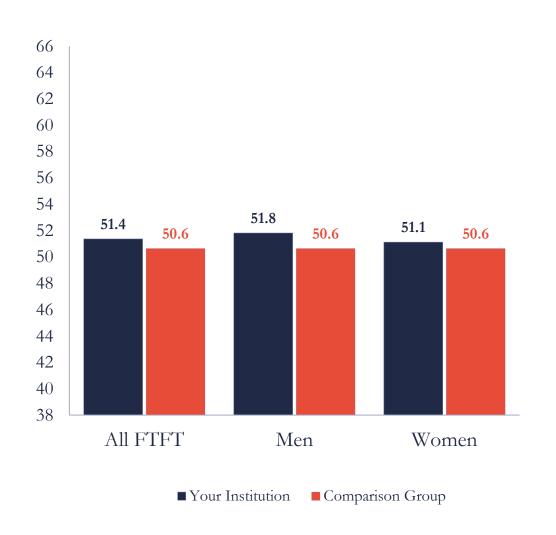
#### **Construct Items**

- Support your opinion with a logical argument
- Seek solutions to problems and explain them to others
- Seek alternative solutions to a problem
- Evaluate the quality or reliability of information you received
- · Ask questions in class
- Take a risk because you felt you had more to gain
- Explore topics on your own, even though it was not required for a class
- Accept mistakes as part of the learning process
- Look up scientific research articles and resources
- Analyze multiple sources of information before coming to a conclusion
- · Take on a challenge that scares you



#### **Pluralistic Orientation**

Pluralistic Orientation measures skills and dispositions appropriate for living and working in a diverse society.



#### **Construct Items**

- Tolerance of others with different beliefs
- Ability to work cooperatively with diverse people
- Ability to discuss and negotiate controversial issues
- Openness to having my views challenged
- Ability to see the world from someone else's perspective



### **Academic Self-Concept**

Self-awareness and confidence in academic environments help students learn by encouraging their intellectual inquiry. *Academic Self-Concept* is a unified measure of students' beliefs about their abilities and confidence in academic environments.



#### **Construct Items**

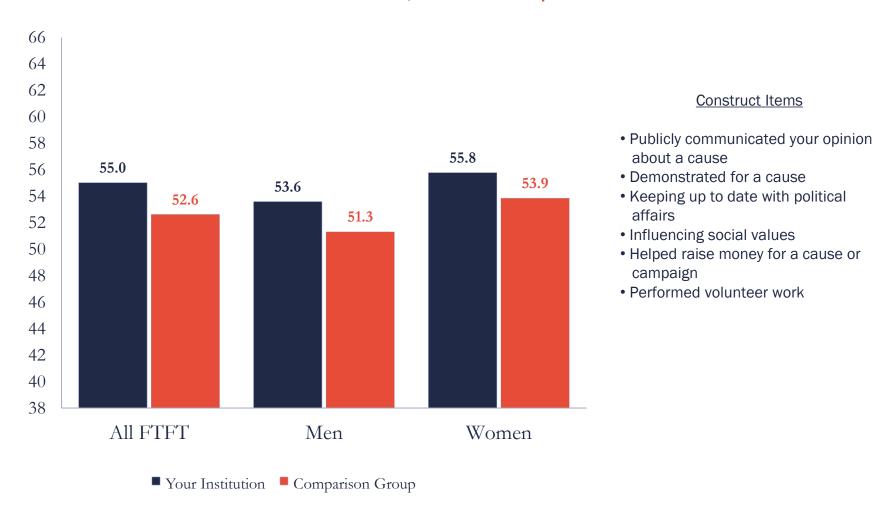
- Self-rated academic ability
- Self-rated mathematical ability
- Self-rated self-confidence (intellectual)
- Self-rated drive to achieve



#### Civic Engagement

Engaged citizens are a critical element in the functioning of our democratic society.

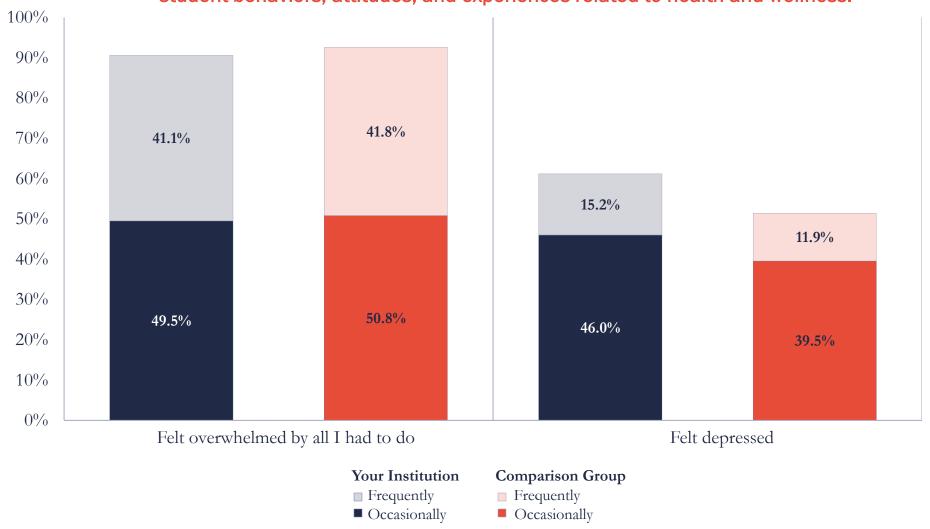
Civic Engagement measures the extent to which students are motivated and involved in civic, electoral and political activities.





#### **Health and Wellness**

Students' physical and emotional well-being can affect many important aspects of the student experience including academic performance and persistence. These items gauge student behaviors, attitudes, and experiences related to health and wellness.





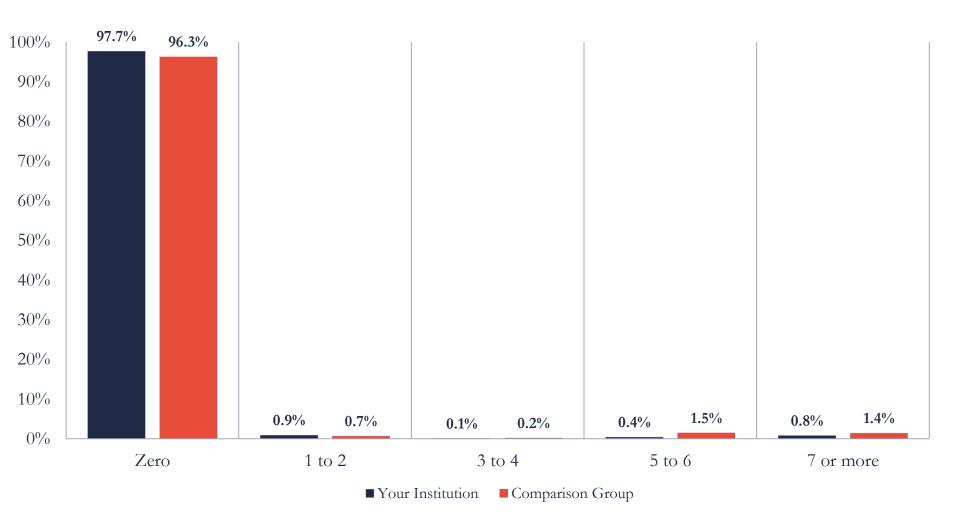
## **College Preparation**

These items illustrate students' academic preparation.



#### **Summer Bridge Program**

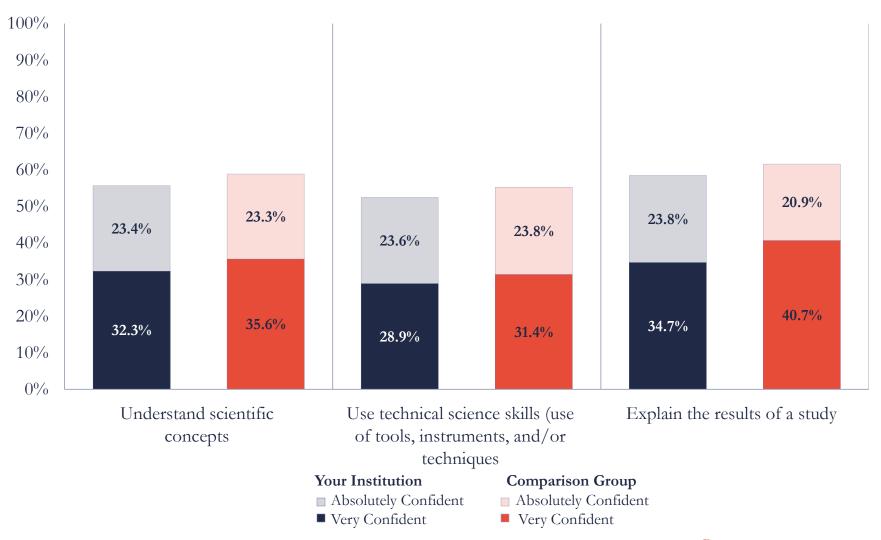
How many weeks this summer did you participate in a bridge program at this institution?





#### Science/Research Self-Efficacy

#### How confident are you that you can do the following?





## **Expectations for College: Major and Career**

Understanding students' intended majors and career aspirations helps them plot an intentional and meaningful course of study.



## **Expectations: Major**

#### Please indicate your intended major.

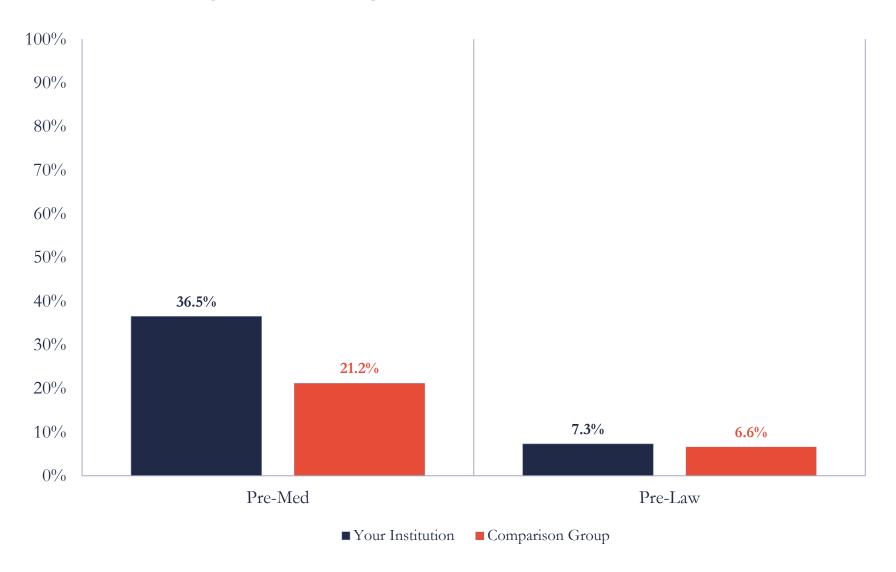
	Your	Comp		Your	Comp
	<u>Inst</u>	Group		<u>Inst</u>	<u>Group</u>
Agriculture	0.0%	1.2%	Fine Arts	2.4%	3.4%
Biological & Life Sciences	31.2%	18.8%	Mathematics or Computer Science	5.2%	6.8%
Business	11.5%	12.7%	Physical Science	2.3%	3.2%
Education	2.3%	3.2%	Social Science	14.2%	6.5%
Engineering	11.0%	13.6%	Justice and Security	0.5%	1.7%
English	2.3%	1.0%	Library Science	0.0%	0.0%
Health Professions	2.4%	9.3%	Other Non-technical	0.9%	1.9%
History or Political Science	4.1%	3.8%	Undecided	6.0%	8.4%
Arts & Humanities	3.6%	4.2%			

Return to contents



#### **Expectations: Major**

#### Do you consider yourself Pre-Med or Pre-Law?





## **Expectations: Career**

#### Please indicate your intended career.

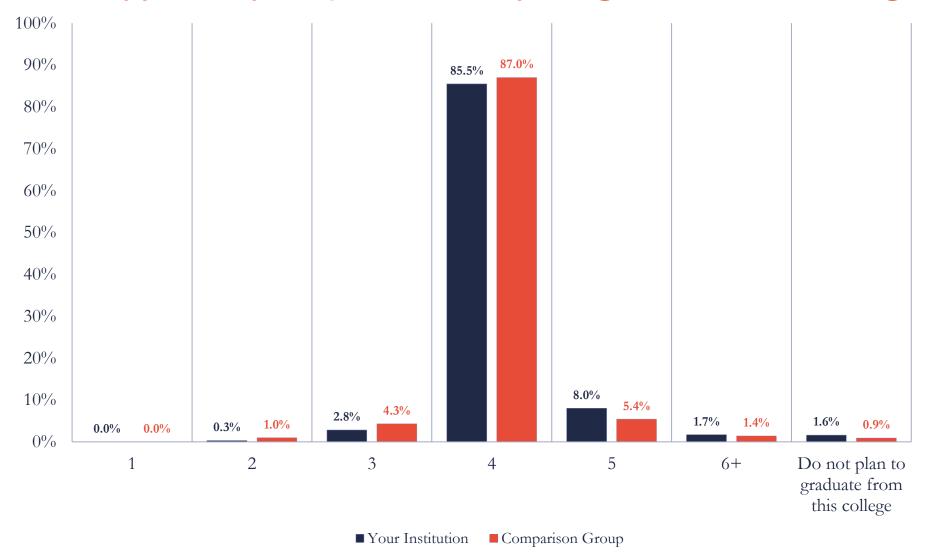
Agriculture/Natural	Your Inst 0.6%	Comp Group 1.4%	Health Professional	Your <u>Inst</u> 8.5%	Comp Group 8.2%
Resources Artist	4.2%	4.8%	Homemaker/Stay-at-Home Parent	0.0%	0.4%
Business	12.4%	13.3%	Information Technology Professional	2.3%	4.9%
Business (Admin Assistant)	0.5%	0.2%	Lawyer	3.8%	4.2%
Clergy	0.1%	0.4%	Military	0.2%	0.9%
College Faculty	0.1%	0.4%	Nurse	2.0%	2.9%
Communications	1.5%	3.0%	Research Scientist	4.3%	5.2%
Doctor (MD or DDS)	21.9%	13.6%	Service Industry	0.0%	0.2%
Education	5.3%	4.2%	Skilled worker	0.0%	1.5%
(elementary/secondary) Engineer	9.8%	8.8%	Social/Non-Profit Services	0.6%	0.3%
Government	2.3%	2.9%	Other	8.4%	7.9%

Return to contents



#### **Expectations: Time-to-Degree**

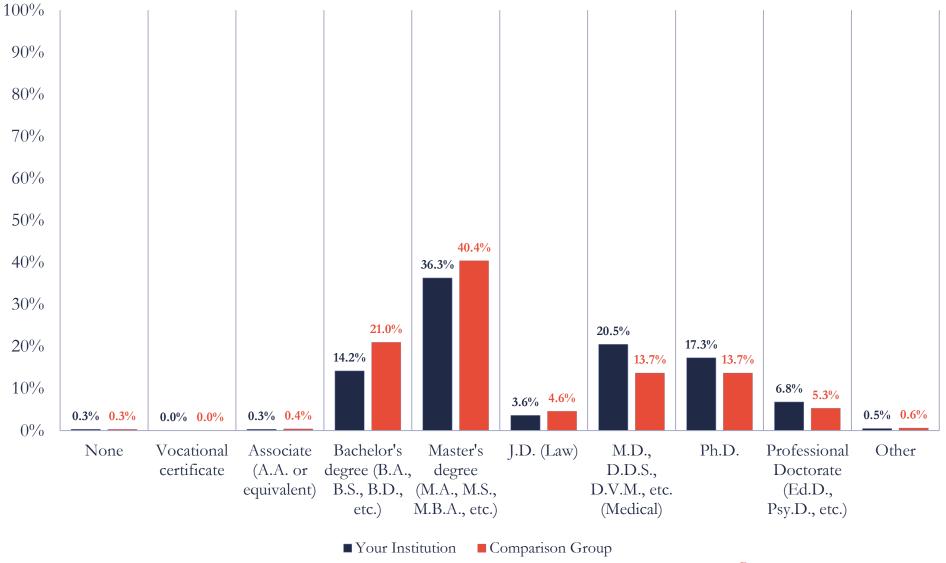
How many years do you expect it will take you to graduate from this college?





#### **Expectations: Degree Aspirations**

What is the highest academic degree that you intend to attain?

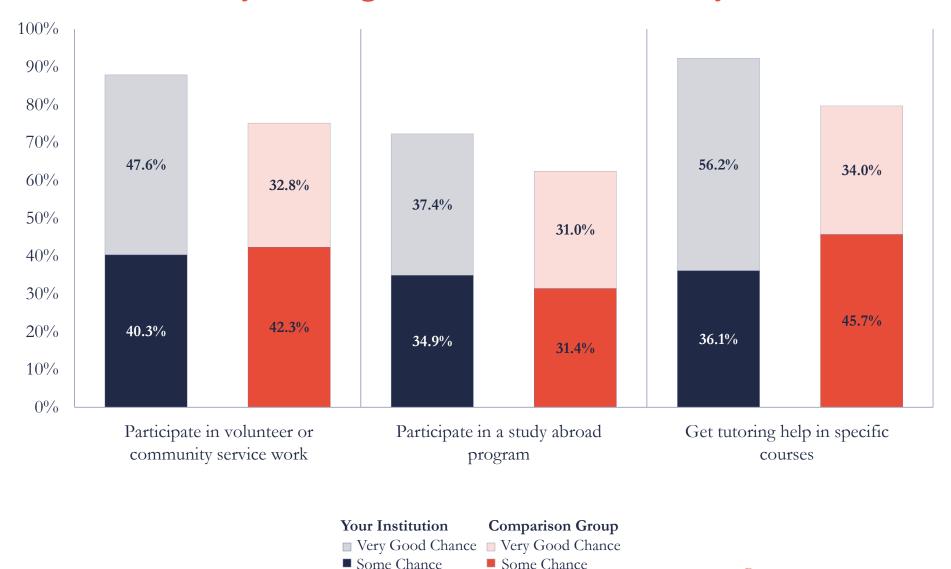




Understanding students' expectations helps provide opportunities for students to grow intellectually, interpersonally, and affectively.

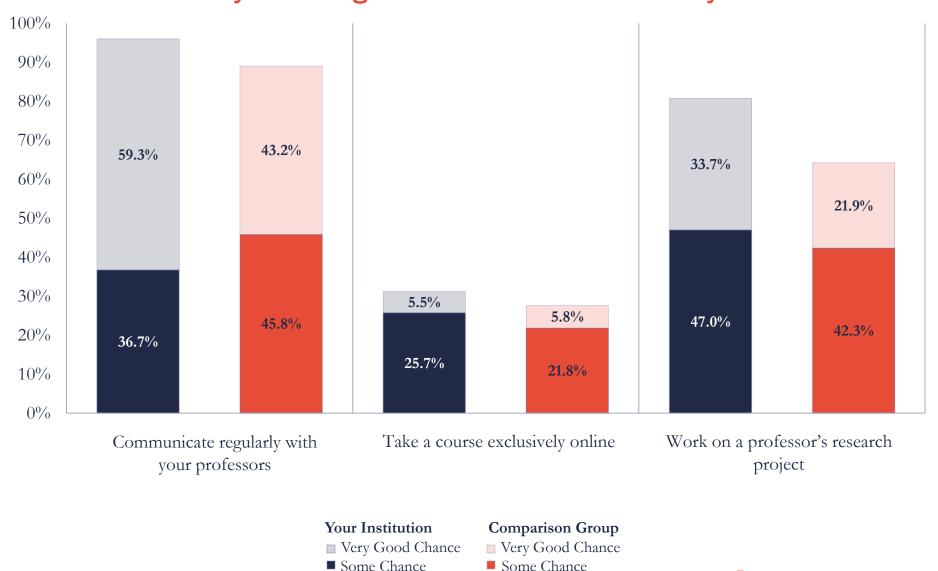


What is your best guess as to the chances that you will:



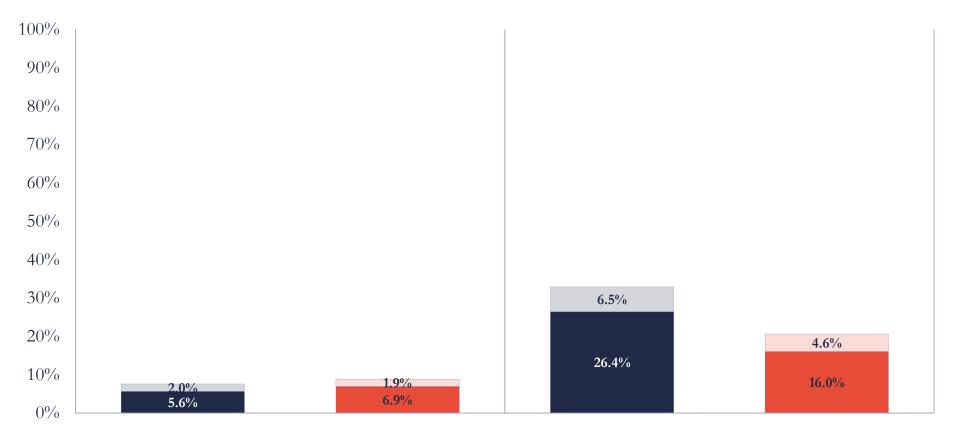


What is your best guess as to the chances that you will:





What is your best guess as to the chances that you will:



Take a leave of absence from this college temporarily

Transfer to another college before graduating





# The more you get to know your students, the better you can understand their needs.

## For more information about HERI/CIRP Surveys

The Freshman Survey
Your First College Year Survey
Diverse Learning Environments Survey
College Senior Survey
The Faculty Survey

Please contact: heri@ucla.edu (310) 825-1925 www.heri.ucla.edu